

D/42(HA2)11

# 1981

**Business Statistics Office** 

# **Business Monitor**

# Report on the Census of Production

BRITISH LIBRARY - 8 AUG 1983 OF POLITICAL AND ECONOMIC SCIENCE

Spirit distilling and compounding



C C

publication of the Government Statistical Service

## PRICE INCREASES

Prices of Business Monitors in 1983 have been set to make some contribution to the costs incurred at the **Business Statistics Office in the** preparation of Monitors.

### SPECIAL NOTE FOR PURCHASERS

Reports on the Census of Production for separate industries are being published in the Business Monitor series. These Monitors have a code P (for production) followed by A (indicating an annual series) and then by a number indicating the industry covered by the report.

Commencing with the 1980 census, the first Annual Census of Production to be conducted on the Standard Industrial Classification (Revised 1980), separate reports will in general appear for each 3 digit Group of the new classification. Results for 1980 include 1979 back data but more detailed 1979 figures based on the new classification have been published as a single separate Business Monitor (PA1002.1). This includes the results of the 1979 Purchases Inquiry. Reports on the Census of Production for the years prior to 1980 are available at the Minimum List Heading, or sub division of a Minimum List Heading, of the Standard Industrial Classification (Revised 1968).

The Census of Production (PA) reports are available on standing order from HMSO, PO Box 569, London, SE1 9NH, Tel No: 01-928-6977. A standing order ensures that selected titles in the annual series are supplied automatically on publication. A £25 deposit will open an account.

Additionally single copies of the reports can be obtained from HMSO Bookshops and are individually priced.

**GOVERNMENT STATISTICAL SERVICE** 

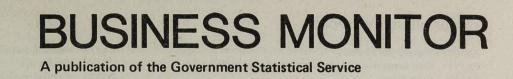
A service of statistical information and advice is provided to the Government by specialist staffs employed in the statistics division of individual Departments. Statistics are made generally available through their publications and further information and advice on them can be obtained from the Departments concerned.

Enquiries:--

**Business Statistics Office Government Buildings Cardiff Road** Newport Gwent NPT 1XG

Newport 56111 (STD Code 0633) Ext 2455 Tel: Telex 497121 Answer Back BSONPTG

# PA424



# Report on the **Census of Production** 1981

# Spirit distilling and compounding

Presented by the Secretary of State for Industry to Parliament in pursuance of the Statistics of Trade Act 1947 (10 & 11 Geo.6 Cha.39 sec 7)

**Department of Industry Business Statistics Office** 

# LIST OF INDUSTRY REPORTS

PA1001	Introductory notes
PA111	Coal extraction and manufacture of solid fuels
	Coke ovens
PA120	
PA130	Extraction of mineral oil and natural gas
PA140	Mineral oil processing
PA161	Production and distribution of electricity
PA162	Public gas supply
PA170	Water supply industry
PA210	Extraction and preparation of metalliferous ores
	Iron and steel industry
PA221	
PA222	Steel tubes
PA223	Drawing, cold rolling and cold forming of steel
PA224	Non-ferrous metals industry
PA231	Extraction of stone, clay, sand and gravel
PA239	Extraction of miscellaneous minerals (including salt)
PA241	Structural clay products
	Cement, lime and plaster
PA242	
PA243	Building products of concrete, cement or plaster
PA244	Asbestos goods
PA245	Working of stone and other non-metallic minerals
PA246	Abrasive products
PA247	Glass and glassware
PA248	Refractory and ceramic goods
PA251	Basic industrial chemicals
PA255	Paints, varnishes and printing ink
PA256	Specialised chemical products mainly for industrial
	and agricultural purposes
PA257	Pharmaceutical products
PA258	Soap and toilet preparations
PA259	Specialised chemical products mainly for household
	and office use
DA 260	Production of man-made fibres
PA260	
PA311	Foundries
PA312	Forging, pressing and stamping
PA313	Bolts, nuts, etc.; springs; non-precision
	chains; metals treatment
PA314	Metal doors, windows, etc.
PA316	Hand tools and finished metal goods
PA320	Industrial plant and steelwork
PA321	Agricultural machinery and tractors
PA322	Metal-working machine tools and engineers' tools
PA323	Textile machinery
PA324	Machinery for the food, chemical and related
	industries; process engineering contractors
DADDE	
PA325	Mining machinery, construction and mechanical
	handling equipment
PA326	Mechanical power transmission equipment
PA327	Machinery for printing, paper, wood, leather, rubber,
	glass and related industries: laundry and dry cleaning
	machinery
PA328	Miscellaneous machinery and mechanical equipment
PA329	Ordnance, small arms and ammunition
PA330	Manufacture of office machinery and data processing
	equipment
PA341	Insulated wires and cables
PA342	Basic electrical equipment
PA343	Electrical equipment for industrial use, and batteries
	and accumulators
PA344	Telecommunication equipment, electrical measuring
FA344	
	equipment, electronic capital goods and passive
	electronic components
PA345	Miscellaneous electronic equipment
PA346	Domestic-type electric appliances
PA347	Electric lamps and other electric lighting equipment
PA351	Motor vehicles and their engines
PA352	Motor vehicle bodies, trailers and caravans
PA353	Motor vehicle parts
PA361	Shipbuilding and repairing
PA362	Railway and tramway vehicles
PA363	Cycles and motor cycles
PA364	Aerospace equipment manufacturing and repairing
PA365	Miscellaneous vehicles
PA371	Measuring, checking and precision instruments and

PA371 Measuring, checking and precision instruments and apparatus

	-r
PA372	Medical and surgical equipment and orthopaedic appliances
PA373	Optical precision instruments and photographic
	equipment
PA374	Clocks, watches and other timing devices
PA411	Organic oils and fats
PA412	Processing of bacon, meat and poultry
PA413	Preparation of milk and milk products
PA414	Processing of fruit and vegetables
PA415	Fish processing
PA416	Grain milling
PA419	Bread, biscuits and flour confectionery
PA420	Sugar and sugar by-products
PA421	Ice-cream, cocoa, chocolate and sugar confectionery
PA422	Animal feeding stuffs
PA423	Starch and miscellaneous foods Spirit distilling and compounding
PA424 PA426	Wines, cider and perry
PA420 PA427	Brewing and malting
PA427	Soft drinks
PA429	Tobacco industry
PA431	Woollen and worsted industry
PA432	Cotton and silk industries
PA433	Throwing, texturing, etc. of continuous filament yarn
PA434	Spinning and weaving of flax, hemp and ramie
PA435	Jute and polypropylene yarns and fabrics
PA436	Hosiery and other knitted goods
PA437	Textile finishing
PA438	Carpets and other textile floorcoverings
PA439	Miscellaneous textiles
PA441	Leather (tanning and dressing) and fellmongery
PA442	Leather goods
PA451	Footwear
PA453	Clothing, hats and gloves
PA455	Household textiles and other made-up textiles
PA456	Fur goods
PA461 PA462	Sawmilling, planing, etc. of wood Manufacture of semi-finished wood products and
FA402	further processing and treatment of wood
PA463	Builders' carpentry and joinery
PA464	Wooden containers
PA465	Miscellaneous wooden articles
PA466	Articles of cork and plaiting materials, brushes and
A State State	brooms
PA467	Wooden and upholstered furniture and shop and
	office fittings
PA471	Pulp, paper and board
PA472	Conversion of paper and board
PA475	Printing and publishing
PA481	Rubber products
PA483	Processing of plastics
PA491	Jewellery and coins
PA492	Musical instruments
PA494	Toys and sports goods
PA495	Miscellaneous manufacturing industries
DAEOO	Canadayuatian

PA500 Construction PA1002 Summary tables

# PA424 SPIRIT DISTILLING AND COMPOUNDING

The information in this report relates to establishments classified to the Spirit distilling and compounding industry, Group 424 in the Standard Industrial Classification Revised 1980. The industry Group covers the following Activity Heading:-

#### Spirit distilling and compounding 4240

1. Ethyl alcohol from fermentation (including denatured) Production of raw ethyl alcohol (including denatured) by distilling fermented agricultural products. 2. Potable spirits


Production of potable spirits from the fermentation of vegetable products and other potable spirits based on fruit, wine and grape must. This includes blending, maturing and bottling carried out by the distilling company.

For a full description of the 1980 classification see Standard Industrial Classification Revised 1980 obtainable from Her Majesty's Stationery Office, price £3.40.

In interpreting the data in the tables it is essential to bear in mind the notes and definitions which commence on page 9.

### LIST OF CONTENTS

able No	Title
1	Output and costs, 1979–1981
2	Capital expenditure, 1979–1981
3	Stocks and work in progress, 1979–1981
4	Analysis of establishments by size, 1981
5	Percentage analysis of twelve-month periods covered by Kingdom establishments, 1981
6	Operating ratios, 1979–1981



Page

8

8

### TABLE 1

#### Output and costs, 1979-1981 All United Kingdom establishments classified to the industry (a)

	Unit	1979	1980	1981
Enterprises	Number	72	67	65
Establishments	"	121	121	120
Sales of goods produced	£ million	1,703.7	1,694.9	1,717.1
Receipts for work done and industrial services rendered		23.2	23.8	26.6
Capital goods produced for establish- ments' own use	"	0.9	0.5	0,5
Non-industrial services rendered		8.4	10.5	12.5
Goods merchanted or factored	"	65.9	63.9	65.9
Total sales and work done	"	1,802.1	1,793.7	1,822.7
Increase during the year, work in progress and goods on hand for sale	"	155.0	130.1	44.3
Gross output	"	1,957.1	1,923.7	1,867.0
Purchases of materials for use in pro- duction, and packaging and fuel	"	647.7	640.4	554.8
Purchases of goods for merchanting or factoring	"	46.4	43.8	44.5
ncrease during the year, stocks of naterials, stores and fuel	"	47.9	6.9	-2.6
Cost of industrial services received	"	25.1	24.1	22.2
Excise payments, etc (net)	"	561.1	534.5	574.9
Special levies (net)	"		14 <b>.</b>	-42.6(b)
Net output	"	724.7	687.8	710.5
Fotal employment (c)	Thousand	27.2	26.2	24.0
Net output per head	£	26,667	26,205	29,583
ayments for non-industrial services				
Hire of vehicles, plant and machinery	£ million	3.1	3.2	3.1
Rents of industrial and commercial buildings	"	5.9	8.5	9.1
Commercial insurance premiums	"	4.4	5.4	5.5
Bank charges	"	0.4	0.4	0.4
Other non-industrial services	"	113.0	115.0	120.0
icensing of motor vehicles		0.3	0.3	0.4
ates, excluding water rates	"	8.5	10.8	11.6
Gross value added at factor cost	"	589.2	544.1	560.4
Gross value added at factor cost per head	£	21,684	20,732	23,332

(a) Including estimates for establishments not making satisfactory returns, non-response and establishments not selected for the Census. Satisfactory returns accounted for 96 per cent of employment within the industry.

4

(b) This figure has been significantly influenced by the timing and treatment of retrospctive refunds.

(c) Average number employed during the year, including full and part-time employees and working proprietors.

# Capital expenditure, 1979–1981 All United Kingdom establishments classified to the industry (a)(b)

	1979	1980	+ 1000	1981	Erritor-	
and and buildings					(tt)	
New building work	13.8	14.4		25.8		
Land and existing buildings						
Acquisitions	) ) 1.0 net	( 5.2 (		5.4		
Disposals	)	( 0.3		0.2		
ant and machinery						
Acquisitions	31.6	39.9		29.7		
Disposals	0.8	1.3		1.7		
ehicles						
Acquisitions	2.7	5.2		2.6		
Disposals	0.5	0.9		0.7		
Total net capital expenditure	47.9	62.2		60.9		

(a) Including estimates for establishments not making satisfactory returns, non-response and establishments not selected for the Census.

(b) Capital expenditure in respect of manufacturing establishments where production had not commenced before the end of the year, is included.

#### TABLE 3

Stocks and work in progress, 1979-1981 All United Kingdom establishments classified to the industry (a)

					£ million
	1979	1980	1981	_	Value at end of 1981
	1006,115	Increase duri	ng year	india, a constant,	Transformer:
Materials, stores and fuel	47.9	6.9	-2.6		336.6
Work in progress	117.8	103.8	33.8		784.3
Goods on hand for sale	37.2	26.3	10.5		170.0
Total	202.9	137.0	41.7		1,290.9

(a) Including estimates for establishments not making satisfactory returns, non-response and establishments not selected for the Census.

#### TABLE 2

PA 424


PA424	
-------	--

£ million

#### TABLE 4

# Analysis of establishments by size, 1981 All United Kingdom establishments classified to the industry (a)

Size group (b)	Estab- lish- ments	Enter- prises (d)	Employment			Wages and salaries (g)			
	(c)		Total (e)	Opera- tives	Others (f)	Operatives		Others (f)	
						Total	per head	Total	per head
	Number	Number	Thousand	Thousand	Thousand	£ million	£	£ million	£
1-10	33	30	0.2)						
11–19	18	13	0.3)						
20-49	16	10	0.5 )	1.1	0.5	5.4	5,109	3.6	7,653
50-99	9	9	0.6)						
100-199	11	9	1.6	1.1	0.5	5.5	5,117	4.1	7,544
200–299	7	5	1.6	1.2	0.4	5.8	4,847	2.5	6,663
300-399	8	6	2.8	2.0	0.7	10.7	5,274	6.0	8,180
400-499	3	3	1.4	0.8	0.5	4.4	5,196	4.1	7,566
500-999	10	6	7.8	5.5	2.3	28.0	5,082	19.7	8,627
,000 and over	5	3	7.4	5.6	1.8	28.5	5,127	14.4	7,983



(a) Including estimates for establishments not making satisfactory returns, non-response and establishments not selected for the Census.

(b) Average number employed during the year, including full and part-time employees and working proprietors.

- (c) Establishments employing fewer than 20 persons are generally exempt from Business Statistics Office inquiries and data for these establishments are therefore of doubtful reliability. Figures for establishments employing 1-10 persons are particularly at risk. They should be regarded merely as the best estimates available and used with caution.
- (d) The count of enterprises shown in each row represents the number of enterprises, irrespective of size, owning the establishments shown in the previous column, i.e. the number of enterprises owning the establishments within the size group indicated by the row heading. It should be noted that because an enterprise may own establishments in more than one size group, the sum of the individual enterprise counts may exceed the total for the industry.

(e) Including working proprietors.

Total sales and work done (h)	work		Gross value added at factor cost			Net capital expenditure (j)	
		Total	per head	Total	per head		
£ million	£ million	£ million	£	£ million	£	£ million	£ million
165.3	-166.0	37.9	24,721	(k)	(k)	3.5	64.8
127.0	127.9	38.2	23,759	62.4(k)	19,856(k)	3.2	61.4
101.2	112.9	29.4	18,771	23.6	15,098	4.5	98.7
127.4	130.7	43.0	15,575	34.9	12,633	3.8	43.8
78.2	77.0	31.8	22,953	23.7	17,114	0.6	8.1
804.8	834.1	260.8	33,418	196.6	25,187	21.6	529.3
418.7	418.4	269.4	36,600	219.2	29,782	23.8	484.7

1,82	2.7 1,86	57.0	710.5	29,583	560.4	23,332	60.9	1,290.9
(f)	Administrative,	technical a	and clerical empl	oyees.				
(g)	The cost of emp estimated for the			tional insurance, pe	nsions and welfare	e schemes and the r	unning costs of can	teens, is
1.		His Manager	a fear all an anna an an	<i>.</i>				my ver south

Sales of goods produced, capital goods manufactured and buildings constructed by establishments for their own use, work done, industrial and non-industrial services rendered and merchanted goods. (n)

- (j) New building work plus acquisitions less disposals of land and existing buildings, vehicles and plant and machinery.
- (k) Gross value added data relate to establishments employing 1-199.

PA424

Percentage analysis of twelve-month periods covered by returns received from United Kingdom establishments, 1981

Accounting year ended		Percenta	age of total returns received	Percentage of to	Percentage of total number employed			
	The state of the second s	per cent	To better	per cent		and the second		
981	April (a)	-		-				
	May			-				
	June	1.6		2.7				
	July	9.8		14.1				
	August	1.6		0.4				
	September	6.6		4.8				
	October	10 (4)						
	November	_		-				
	December	34.4		19.6				
982	January	680,010 -						
	February	4.9		5.0				
	March (b)	41.0		53.5				

(a) From 6th April.

(b) Including returns made for twelve-month period ended 1st to 5th April 1982.

#### TABLE 6

Operating ratios, 1979–1981 All United Kingdom establishments classified to the industry (a)

	Unit	1979	1980	1981	
Gross output per head	£	72,021	73,294	77,737	
Net output per head	£	26,667	26,205	29,583	
Bross value added per head	£	21,684	20,732	23,332	
Gross value added as a percentage of pross output	%	30	28	30	
Ratio of gross output to stocks		1.6	1.5	1.4	
Vages and salaries as a percentage of ross value added	%	20	26	25	
atio of operatives to administrative, achnical and clerical employees		2.9	2.7	2.6	
ages and salaries per administrative, echnical and clerical employee	£	5,742	7,084	8,058	
lages and salaries per operative	£	3,977	4,875	5,112	
let capital expenditure per head	£	1,762	2,369	2,536	
et capital expenditure as a percentage f gross value added	%	8	11	11	

(a) Including estimates for establishments not making satisfactory returns, non-response and establishments not selected for the Census.

8

#### NOTES

These notes give the main information needed for interpreting the figures in the industry Business Monitors: more detailed information about the census is given in a separate Business Monitor – PA1001 (Introductory Notes) of the Report on the Census of Production, 1981.

GENERAL INFORMATION

#### CHANGES MADE FOR 1981

The 1981 census differed from the 1980 census in one respect. Questions relating to capital expenditure on motor cars were removed from the questionnaire.

#### INDUSTRIAL CLASSIFICATION

The 1981 census is being conducted on the SIC (Revised 1980). The United Kingdom SIC was first issued in 1948 and revised in 1958, 1968 and 1980. It exists to promote uniformity and comparability in the official statistics of the United Kingdom. Prior to the 1980 revision the general principles followed were those of the International Standard Industrial Classification of all Economic Activities of the United Nations Statistical Office but for the 1980 revision an attempt was made to align the United Kingdom classification as closely as practicable with NACE, the classification in use by the Statistical Office of the European Community. The SIC is a classification by activity and not a commodity classification.

#### STATISTICAL UNIT

The statistical unit for the purpose of the census is the establishment, which is defined in the SIC as the smallest unit which can provide the information normally required for an economic census, for example, employment, expenses, turnover, and capital formation. Usually the principal activities carried on in an establishment fall within a single heading of the classification (e.g. steel making or sugar refining). Typically the establishment embraces all the activities carried on at a single address e.g. a mine or factory, including those which are ancillary to the principal activities. Frequently distinct activities characteristic of different industries are carried on at one address, but normally these are not classified separately and the whole establishment is classified according to the main activity. If, however, the required range of data can be provided for each activity, each is taken to constitute a separate establishment. Sometimes activities which are conducted as a single business are carried on at a number of addresses. Where this is so, businesses are asked to provide the full range of information in respect of each address, whether or not the activities are different. Their activities may, however, be integrated to such an extent that they constitute a single establishment. In the latter case the establishment is defined to cover the combined activities at these addresses (termed local units) Separate figures of employment and net capital expenditure are obtained for each local unit in order to compile regional tables. Efforts are made by the BSO to ensure, by negotiating with respondents, that the return from an establishment does not cover local units in more than one of the countries of the United Kingdom.

Establishments are asked to exclude from their returns particulars relating to any department not engaged in production e.g. merchanting, transport or warehousing, for which they keep a separate set of accounts. Transfers of goods produced to such departments are treated as sales and respondents are asked to value them as far as possible as if sold to an independent purchaser. Where separate accounts are not kept, responders are asked to include details of all these activities in their return. Particulars relating to head offices mainly engaged in the administration of the production units within the scope of the census are included. Where more than one return is made the information in respect of the head office is apportioned among them. For certain purposes in the censuses of production (e.g. for disclosure testing and the preparation of the enterprise analyses shown in Business Monitor PA1002) related establishments are combined to enterprise level. An enterprise group is defined as a business consisting of either a single establishment or two or more establishments under common ownership or control. Information about relationships between establishments, the changing structure of groups of companies and about common ownership links is obtained from many sources, including the Stock Exchange Year Book, company reports, press reports, and information supplied by individual establishments.

R

THE REGISTER

A computerised register of about 120,000 production units throughout the United Kingdom is held in the BSO. This register provides the basis for a wide range of BSO inquiries mailed to the production sector. For each production unit the register contains identification particulars and information about a units eligibility for inclusion in an inquiry; its relationship with other units in common ownership; industrial classification; nationality of parent company if foreign owned and location indicators permitting local units are published each year in Business Monitor PA1003 (Analyses of United Kingdom Manufacturing (local) units by employment size).

The inquiries provide a major source of information for keeping the register continuously up-to date and act as a check on its structure. For the establishments on the register making returns to the quarterly inquiries into manufacturers, sales, industrial classification is derived from an analysis of their commodity sales and is reviewed annually. For any other establishments for which no up-to-date information was available classification to SIC Revised 1980 was made on a pro-rata basis in line with the reclassification pattern by industry of establishments for which actual product sales data was held. Employment data are entered on the register from the quarterly inquiries and the censuses of production. Where establishments do not make a return to these inquiries the employment data are based on information provided by the Department of Employment from censuses of employment. New additions to the register are obtained from various sources including Value Added Tax records, the Census of Employment and register proving forms.

#### COVERAGE

The census covers United Kingdom establishments engaged in production and construction industries (Divisions 1 to 5 of the SIC (Revised 1980)). The Channel Islands and the Isle of Man are excluded.

Under the sampling arrangements agreed for the 1981 census, forms were despatched to samples of 1 in 4 and 1 in 2 for the 20 to 49 and 50 to 99 employment size bands respectively for most production industries. For a limited number of production industries, where there were very few units in the sample size bands, all establishments with employment of 20 or more were included. Units employing fewer than 20 continued to be exempt from selection. All units employing 100 or more were subject to a full coverage. The total number of forms mailed was 18,670.

In the construction industry forms were despatched to a 1 in 2 sample of undertakings employing 20 to 49 and all undertakings employing 50 or more. The total number of forms mailed was 6,300.

## SUPPRESSION OF INFORMATION RELATING TO

INDIVIDUAL UNDERTAKINGS

Subsection 9(5)(b) of the Statistics of Trade Act, 1947 states that: "The following provisions shall have effect with respect to any report, summary or other communication to the public of information obtained under the foregoing provisions of this act –

in compiling any such report, summary or communication the competent authority shall so arrange it as to prevent any particulars published therein from being identified as being particulars relating to any individual person or undertaking except with the previous consent in writing of that person or the person carrying on that undertaking, as the case may be; but this provision shall not prevent the disclosure of the total quantity or value of any articles produced, sold or delivered; so, however, that before disclosing any such total the competent authority shall have regard to any representations made to them by any person who alleges that the disclosure thereof would enable particulars relating to him or to an undertaking carried on by him to be deduced from the total disclosed".

Where the publication of any figure is likely to disclose particulars relating to an individual undertaking, either the contributor is approached to seek consent for publication or the figure is suppressed. Where convenient, suppression takes the form of combining the disclosive figure with adjacent cells. Steps are also taken to avoid the release of figures which may lead to disclosure by deduction when compared with other census results.

#### SYMBOLS USED

The following symbols are used throughout the PA series of Business Monitors;

not available nil or less than half the final digit shown figures cannot be show a owing to the risk of disclosing information about individual enterprises. revised

#### ROUNDING OF FIGURES

Figures in the tables have, where necessary, been rounded to the nearest final digit. Where figures have been so rounded, the sum of the constituent items may not always agree exactly with the total

## EXPLANATION OF TERMS USED IN THE CENSUS REPORT

The notes and definitions given in this section are mainly based on the general instructions given to respondents as to the way in which returns were to be completed.

#### CAPITAL EXPENDITURE

Capital expenditure during the year in respect of production units where production had not started before the end of the year is included. Establishments were asked not to deduct from the value of capital expenditure amounts received or expected to be received in grants or allowances from the Government or any statutory body or local authority. Establishments with 100 or more employees were asked to include a total net capital expenditure figure for the calendar year.

#### New building work

This represents the cost incurred during the year of new building and other constructional work to be used in connection with the business covered by the return. The value is that charged to capital account during the year of return; it includes expenditure on new buildings and on the extension or reconstruction of old buildings. the value of works of a capital nature carried out by the establish ments own staff and the cost of any newly constructed buildings purchased. Figures shown include legal charges, stamp duties, agents commissions, etc.

## Land and existing buildings

The items shown are the capital cost of freeholds purchased and the capital cost or premium payable for leaseholds acquired (excluding the value of assets acquired in taking over an existing business), and the amounts receivable for freeholds or leaseholds disposed of. The value is that charged to capital account during the year of return

#### Plant, machinery and vehicles

The items shown are the value of plant and machinery and of vehicles acquired both new and second-hand, and the amount received for items disposed of during the year. The value of plant and machinery acquired includes plant, etc. which firms produced for their own use in connection with the business covered by the return. The value of plant, etc. acquired is the expenditure charged to capital account during the year of return less any discounts received, but including the cost of transport and installation. Deductable value added tax is excluded but nondeductible value added tax on motor cars acquired and Customs and Excise car tax are included. No deduction is made for depreciation, amortization or obsolescence. The proceeds of items disposed of during the year exclude amounts written-off for items scrapped

#### CAPITAL GOODS PRODUCED FOR AN ESTABLISHMENT'S OWN USE

This includes all work of a capital nature carried out during the year by the establishment's own staff for their own use.

#### COST OF INDUSTRIAL SERVICES

This includes amounts payable to other firms for work done on materials supplied by the establishment, payments for repairs and maintenance (including those in respect of rented buildings) and amounts paid to other firms for contracts which have been sublet. Payments to outworkers are excluded.

#### COST OF NON-INDUSTRIAL SERVICES

This includes rents of industrial and commercial buildings, hire of plant, machinery and vehicles (excluding vehicles hired with drivers), commercial insurance premiums, bank charges and amounts paid for professional services, post office services, transport (within the United Kingdom), advertising, etc. Amounts payable on royalties for the right to use patents, trademarks, copyrights, etc., manufacturing and quarrying rights and technical "know-how" are also included.

#### EMPLOYMENT:

#### AVERAGE NUMBER EMPLOYED

Establishments were required to state the average number of persons on the pay roll during the year of return. Separate figures were required for

administrative, technical and clerical employees all other employees (operatives)

Averages could be calculated from the figures relating to the last week of each calendar month. Establishments were also required to state the number of working proprietors where appropriate and these are included in total employment figures. Full-time and parttime employees are included but outworkers (i.e. persons employed by establishments who worked in their own homes, etc. on materials supplied by the establishment) are excluded. The figures include persons engaged on merchanting or factoring and canteen workers where particulars in respect of these activities could not be excluded from the return

#### WORKING PROPRIETORS

These include all persons regarded as "self-employed" for national insurance purposes and members of their families who work in the business without receiving a wage or salary; but such persons who work less than half the normal number of working hours are excluded. Directors working in the business but not in receipt of a definite wage, salary, or commission are included under this heading: directors paid by fee only are not included.

#### EMPLOYEES

Administrative, technical and clerical employees include directors in receipt of a definite wage, salary, or commission, managers and works foremen; research and design employees (other than operatives); draughtsmen, editorial staff, advertising staff, travellers and all office employees

Operatives include all other classes of employees, that is, broadly cleaners. Staff engaged in transport (including roundsmen), employed in warehouses, stores, shops and canteens, should be included only where separate accounts are not kept. Operatives engaged in outside work of erecting, fitting, etc. are also included, but outworkers are excluded.

EMPLOYERS' INSURANCE AND WELFARE CONTRIBUTIONS This item includes employers' contributions to national insurance under the Social Security Pensions Act, 1975, as well as commercial insurance premiums to provide pensions, superannuation or other retirement benefits, sickness benefits, personal accident benefits, disability or death benefits for employees or former employees or their dependants.

Contributions to the running costs of canteens, social centres, children's and holiday homes, etc. for employees, former employees and their dependants are also included.

#### **GROSS OUTPUT**

In the calculation of gross output the value of total sales and work done is increased by the rise (or reduced by the fall) during the year in the value of work in progress and goods on hand for sale

#### GROSS VALUE ADDED AT FACTOR COST

Gross value added at factor cost is calculated by deducting from net output the cost of non-industrial services e.g. rent of buildings, hire of plant, machinery and vehicles (excluding vehicles hired with drivers), commercial insurance premiums, bank charges and amounts paid for professional services, post office services, transport (within the United Kingdom) and advertising, rates (excluding water rates) and the cost of licensing motor vehicles. This estimate of gross value added approaches more closely than census net output to the definition of net output or value added in national accounts

# GROSS VALUE ADDED AT FACTOR COST PER HEAD

The figures of gross value added at factor cost per head are derived by dividing the gross value added by the average number of persons employed (full and part-time) on all activities covered by the returns, including operatives, administrative, technical and clerical employees and working proprietors, but excluding outworkers.

#### NET OUTPUT

Net output, a customary census measure, is calculated by deducting from gross output the cost of purchases (reduced by the rise, or increased by the fall, during the year of stocks of materials, etc.), the cost of industrial services received and where applicable, duties, etc

#### NET OUTPUT PER HEAD

The figures of net output per head are derived by dividing the net output by the average number of persons employed (full and parttime) on all activities covered by the returns, including operatives, administrative, technical and clerical employees and working proprietors, but excluding outworkers.

# NON-INDUSTRIAL SERVICES RENDERED

This includes rents received for commercial and industrial buildings, amounts charged for hiring out plant, machinery and vehicles and other goods and amounts charged to other organisations for the provision of transport. It also includes amounts received for the right to use patents, trademarks, copyrights etc., manufacturing and quarrying rights and technical "know-how" and revenue from such staff facilities as canteens.

#### OPERATING RATIOS

The operating ratios shown are obtained by dividing the estimate of the industry total for the quantity shown in the numerator by the orresponding estimate for the quantity shown in the denominator These estimates cover all establishments classified to each industry including establishments not selected and non-respondents. Within an industry, it is possible to compare ratios for an individual firm with the ratios shown for the relevant industry. However, it is mportant to bear in mind that various factors may affect the results a, differences in definitions, treatment of depreciation (which is not identified in the census data) and varying practice with regard to tock valuation, may affect comparability in some respects.

#### PURCHASES

purchases include the cost of raw materials, components, semimanufactured goods and workshop materials; of replacement parts and consumable tools not charged to capital account; of packaging naterials of all types; of stationery and printed matter; of fuel electricity and water; of materials to be used by the establishment or given out to other establishments for the production of machnery or other capital items for the establishment's own use; of materials for use by the establishment when working on goods supplied by customers; and of food, etc. for any canteen covered by the establishment's return. Transfers of goods to the estabishment from another department of the same firm not covered by the establishment's return are included at a cost corresponding to he estimated selling value recorded by the other department. mounts payable to transport firms or credited to the firm's own transport department for delivery of materials are excluded, as are all purchases of machinery and plant charged to capital account. Purchases of goods for merchanting or factoring have been collected separately since 1973. The values shown exclude VAT. They include, in addition to the actual purchase price, the value of packging material charged to the establishment. The value of returned oods or packaging material returned to the suppliers and any trade discounts are excluded. Materials purchased duty-paid are included at their duty-paid value, less any drawback, rebate, etc. The cost of ransport is included only if it is included with the purchase price n the firm's accounts. Imported goods are included at their full delivered cost. If in the firm's accounts the transport from docks or airport is not included in the cost of goods purchased, the cost is entered at cif plus duty (if applicable).

#### RECEIPTS FOR WORK DONE AND INDUSTRIAL SERVICES RENDERED

igures for work done represent the amount charged for work carried out on materials supplied by a customer and include repair work. Within certain industries this heading covers a wide variety of activities, for example, within the food sector - butter packed on ommission; within the textile industries - making up of garments, fur dressing and textile finishing; within printing and publishing preparatory work on type-setting, block making and binding Work done is also significant in the electrical machinery and heavy ngineering industries, covering erection, installation and repair and obbing work. Other activities within this heading include exploration work, research and development, glass-cutting and dressing and planing of timber.

ndustrial services rendered include repairs and maintenance, installation work, and technical research and studies for other organisations

#### REMUNERATION PAID TO OUTWORKERS

The remuneration paid to outworkers (i.e. persons employed by the establishment who do their work in their own homes) is generally on a piece-work basis. Only amounts paid to outworkers whose names appear on the establishment's payroll are included. Amounts paid to outworkers by sub-contractors are excluded.

#### SALES OF GOODS PRODUCED

Sales for the purposes of the annual censuses means deliveries on sale of goods made by establishments in the United Kingdom covered by the inquiry. Sales of goods made for these establishments by outworkers or by other establishments from materials given out to them and sales of waste products are included. Forward sales and canteen takings are excluded. All sales in the period of the inquiry are included irrespective of when the goods were manufactured

Goods produced in one establishment and transferred either to ancillary departments not engaged in production for which there are separate accounts, or to another establishment of the same firm not covered by the return are treated as sales by the producing establishment and valued as far as possible as if they had been sold to an independant purchaser. Goods transferred to wholesale or retail selling organisations, for which separate accounts are kept, are valued on the same basis.

The value shown for sales is the "net selling value" defined as the amount (excluding VAT) charged to customers, whether on an exworks or delivered basis, after any trade discounts and agents' com-missions have been deducted. The cost of packing materials less allowance for returnable cases is included. In industries where products attract Excise Duty the value stated is usually inclusive of duty if sold duty-paid and exclusive of duty if sold in bond or exported.


#### STOCKS AND WORK IN PROGRESS

Values are given of stocks of goods on hand for sale and of materials, stores and fuel at the end of the year of return and of the change during the year, including any stocks of goods held for merchanting or factoring.

Work in progress is defined as materials which have been partially processed by the establishment but which are not usually sold or transferred to another establishment without further processing. The values include the cost of materials consumed and labour used Progress payments made to sub-contractors are excluded and progress payments received from other organisations are not

#### WAGES AND SALARIES

These are amounts paid during the year to operatives and to administrative, technical and clerical employees. Payments to working proprietors, whether called salaries or not, are excluded. The values shown include all overtime payments, bonuses and commissions, whether paid regularly or not, and no deduction is made for income tax, insurances, contributory pensions, etc. The value of redundancy payments less any amounts reimbursed from Government sources is included. The values of any payments in kind, travelling expenses, etc. is excluded.



# C Crown copyright 1983

# Her Majesty's Stationery Office

)

### Government Bookshops

49 High Holborn, London WC1V 6HB 13a Castle Street, Edinburgh EH2 3AR Brazennose Street, Manchester M60 8AS Southey House, Wine Street, Bristol BS1 2BQ 258 Broad Street, Birmingham B1 2HE 80 Chichester Street, Belfast BT1 4JY

Government publications are also available through booksellers

'Brief extracts from this publication may be reproduced provided the source is fully acknowledged. Proposals for reproduction of larger extracts should be addressed to the Librarian, Business Statistics Office, Government Buildings, Cardiff Road, Newport, Gwent NPT 1XG.' r .

PA424